



SPRAY TANNING INSTRUCTIONS







Undress to comfort level, remove jewelry

Put on hair cap, leaving ears and hairline exposed


Apply blending cream to hands, feet, and nails


Use sticky feet to keep bottom of feet clean


NOTE: The FDA recommends wearing protective eyewear, noise filters, ear plugs, lip balm, and undergarments. Ask the salon staff for details.

7









Step into the booth. Wave your hand in front of the green light to start. Audio instructions will walk you through the four easy positions.

Remove blending cream. Rinse with warm water only during first shower. Keep your skin moisturized for a longer lasting tan.



Scan QR Code to Learn more!