



SPRAY TANNING INSTRUCTIONS









Undress to comfort level, remove jewelry


Put on hair cap, leaving ears and hairline exposed


cream to hands, feet, and nails


Apply blending Use sticky feet to keep bottom of feet clean

NOTE: The FDA recommends wearing protective eyewear, nose filters, ear plugs, lip balm, and undergarments. Ask the salon staff for details.









Step into the booth. Wave your hand in front of the green light to start. Audio instructions will walk you through the four easy positions.

Remove blending cream. Rinse with warm water only during first shower. Keep your skin moisturized for a longer lasting tan.



Scan QR Code to Learn more!